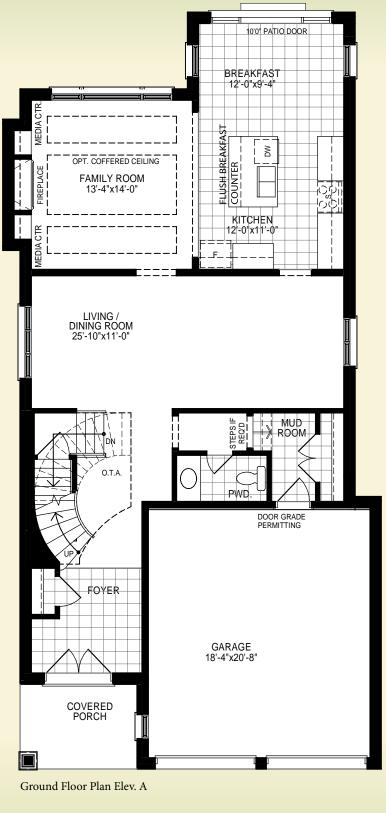
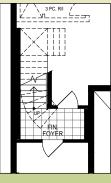


Elev. A

Delta Rae

3602



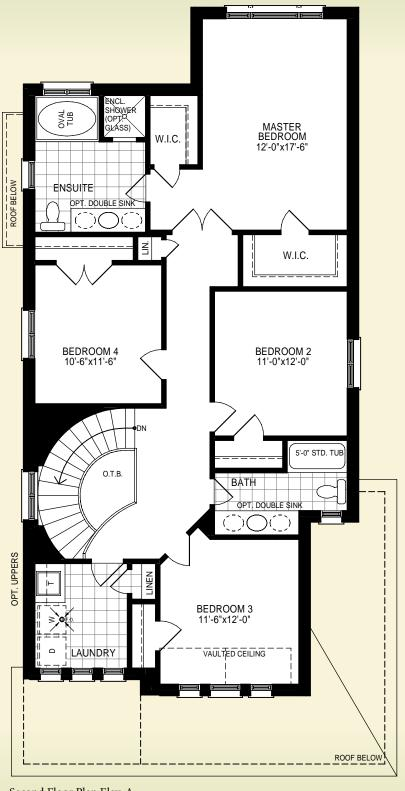


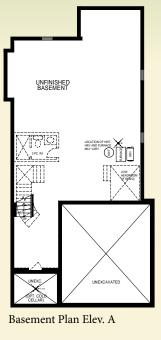
Partial Basement Plan for Opt. Open Stairs to Basement

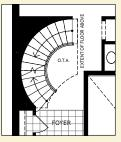
Optional finished basement (42 Sq. Ft.)

Partial Ground Floor Plan for

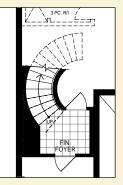
Opt. Open Stairs to Basement





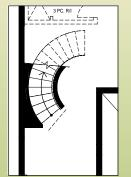


Partial Ground Floor Plan for Opt. Open Curved Stairs to Basement

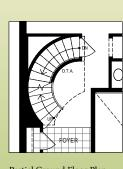


Partial Basement Plan for Opt. Open Curved Stairs to Basement


Second Floor Plan Elev. A



Partial Basement Plan for Opt. Curved Stairs to Basement



Partial Ground Floor Plan for Opt. Curved Stairs to Basement



Media Centre

Materials, specifications, colours and floor plans are subject to change without notice. All renderings are Artist Conceptions Only. All floor plans are approximate dimensions. Media centre standard where applicable. Actual usable floor space may vary from the stated floor area. E. & O. E.